WikipediA

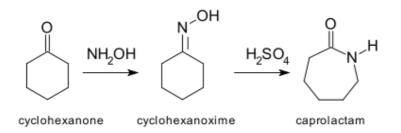
Beckmann rearrangement

The **Beckmann rearrangement**, named after the German chemist <u>Ernst</u> <u>Otto Beckmann</u> (1853–1923), is a <u>rearrangement</u> of an <u>oxime</u> functional group to substituted <u>amides</u>.^{[1][2]} The rearrangement has also been successful performed on haloimines and <u>nitrones</u>. Cyclic oximes and haloimines yield lactams.

The Beckmann rearrangement is often catalyzed by acid, however other reagents have been known to promote the rearrangement. These include tosyl chloride, thionyl chloride, phosphorus pentachloride, phosphorus pentoxide, triethylamine, sodium hydroxide, trimethylsilyl iodide among others.^[3] The **Beckmann fragmentation** is another reaction that often competes with the rearrangement, though careful selection of promoting reagent and solvent conditions can favor the formation of one over the other, sometimes giving almost exclusively one product. The rearrangement occurs stereospecifically for ketoximes and N-chloro/N-fluoro imines, with the

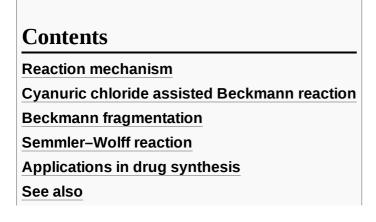
Beckmann rearrangement	
Ernst Otto	
Beckmann	
Rearrangement	
reaction	
Identifiers	
beckmann-	
rearrangement	
RXNO:000026	

migrating group being <u>anti-periplanar</u> to the leaving group on the nitrogen. Certain conditions have been known to <u>racemize</u> the oxime geometry, leading to the formation of both <u>regioisomers</u>. The rearrangement of <u>aldoximes</u> occurs with stereospecificity in the <u>gas phase</u> and without stereospecificity in the solution phase. A few methodologies allow for the rearrangement of aldoximes to primary amides, but fragmentation commonly competes in these systems. Nitrone rearrangement also occurs without stereospecificity; the regioisomer formed has the amide nitrogen substituted with the group possessing the greatest <u>migratory aptitude</u>.



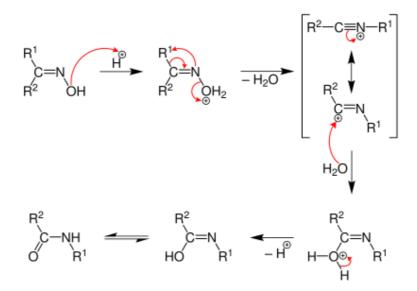
The archetypal Beckmann rearrangement^[4] is the conversion of <u>cyclohexanone</u> to <u>caprolactam</u> via the oxime. Caprolactam is the feedstock in the production of Nylon $6.^{[5]}$

The **Beckmann solution** consists of <u>acetic acid</u>, <u>hydrochloric acid</u> and <u>acetic anhydride</u>, and was widely used to catalyze the rearrangement. Other acids, such as <u>sulfuric acid</u>, <u>polyphosphoric acid</u>, and <u>hydrogen fluoride</u> have all been used. <u>Sulfuric acid</u> is the most commonly used acid for commercial lactam production due to its formation of an ammonium sulfate by-product when neutralized with <u>ammonia</u>. <u>Ammonium sulfate</u> is a common agricultural <u>fertilizer</u> providing nitrogen and sulfur.

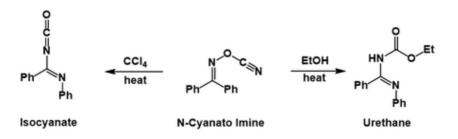


Reaction mechanism

The most common <u>reaction mechanism</u> of the Beckmann rearrangement consists generally of an <u>alkyl</u> migration antiperiplanar to the expulsion of a leaving group to form a <u>nitrilium ion</u>. This is followed by <u>solvolysis</u> to an <u>imidate</u> and then tautomerization to the amide:^[6]

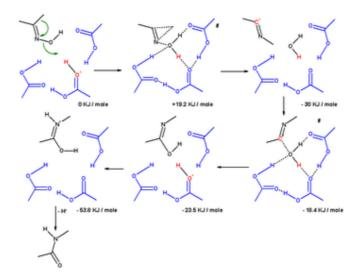


This nitrilium ion has been known to be intercepted by other nucleophiles, including the leaving group from the oxime. [3]

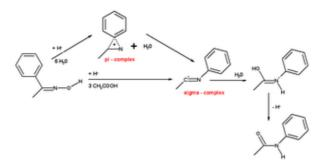


Presumably after the phenyl group migrates and expels the <u>cyanate</u>, it then attacks the nitrillium ion formed. In <u>carbon</u> tetrachloride the <u>isocyanate</u> can be isolated, whereas in <u>ethanol</u> the <u>urethane</u> is formed after solvolysis of the isocyanate.

One computational study has established the mechanism accounting for solvent molecules and substituents.^[7] The rearrangement of acetone oxime in the Beckmann solution involved three acetic acid molecules and one proton (present as an <u>oxonium ion</u>). In the <u>transition state</u> leading to the iminium ion (σ -complex), the methyl group migrates to the nitrogen atom in a <u>concerted reaction</u> as the hydroxyl group is expelled. The oxygen atom in the hydroxyl group is stabilized by three acetic acid molecules. In the next step the electrophilic carbon atom in the nitrilium ion is attacked by water and a proton is donated back to acetic acid. In the transition state leading to the imidate, the water oxygen atom is coordinated to 4 other atoms. In the third step, an isomerization step protonates the nitrogen atom leading to the <u>amide</u>.



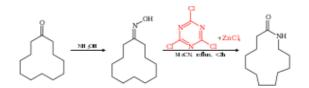
The same computation with a <u>hydroxonium</u> ion and 6 molecules of water has the same result, but when the migrating substituent is a phenyl group, the mechanism favors the formation of an intermediate three-membered π -complex. This π -complex is not found in the H₃O⁺(H₂O)₆.



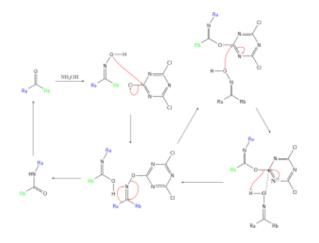
With the cyclohexanone-oxime, the relief of <u>ring strain</u> results in a third reaction mechanism, leading directly to the protonated caprolactam in a single concerted step without the intermediate formation of a π -complex or σ -complex.

Cyanuric chloride assisted Beckmann reaction

Beckmann rearrangement can be rendered <u>catalytic</u> using <u>cyanuric chloride</u> and <u>zinc chloride</u> as a <u>co-catalyst</u>. For example, <u>cyclododecanone</u> can be converted to the corresponding <u>lactam</u>, the <u>monomer</u> used in the production of Nylon $12.^{[8][9]}$

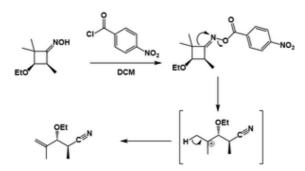


The <u>reaction mechanism</u> for this reaction is based on a <u>catalytic cycle</u> with cyanuric chloride activating the <u>hydroxyl</u> group via a <u>nucleophilic aromatic substitution</u>. The reaction product is dislodged and replaced by new reactant via an intermediate Meisenheimer complex.

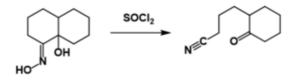


Beckmann fragmentation

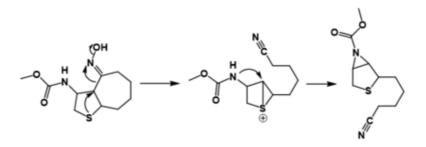
The Beckmann fragmentation is a reaction that frequently competes with the Beckmann rearrangement.^[3] When the group α to the oxime is capable of stabilizing <u>carbocation</u> formation, the fragmentation becomes a viable reaction pathway. The reaction generates a <u>nitrile</u> and a carbocation, which is quickly intercepted to form a variety of products. The nitrile can also be hydrolyzed under reaction conditions to give <u>carboxylic acids</u>. Different reaction conditions can favor the fragmentation over the rearrangement.



<u>Quaternary carbon</u> centers promote fragmentation by stabilizing carbocation formation through <u>hyperconjugation</u>. As shown in the above picture, the "stable" carbocation is formed, which then loses a hydrogen to give a site of <u>unsaturation</u>. Oxygen and nitrogen atoms also promote fragmentation through the formation of <u>ketones</u> and <u>imines</u> respectively.

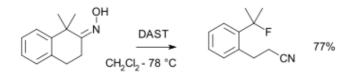


Sulfur is also capable of promoting fragmentation, albeit at a longer range than oxygen or nitrogen.



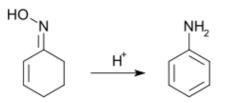
Silicon is capable of directing the fragmentation through the beta-silicon effect.

The carbocation intermediate in this reaction is intercepted by nucleophilic <u>fluoride</u> from diethylaminosulfur trifluoride (DAST): [10]

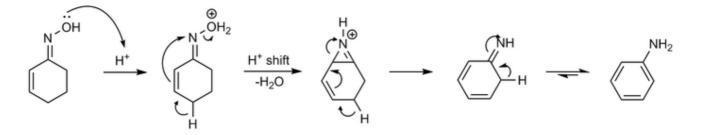


Semmler–Wolff reaction

The oxime of <u>cyclohexenone</u> with acid forms <u>aniline</u> in a dehydration – <u>aromatization</u> reaction called the **Semmler– Wolff reaction** or **Wolff aromatization** $\frac{[11][12][13][14]}{[12][13][14]}$



The mechanism can be shown as below:



The reaction is intrinsically a special case of Beckmann rearrangement combined with <u>neighbouring group</u> participation.

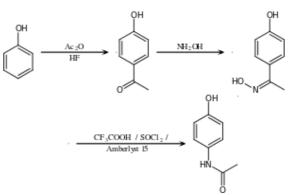
Applications in drug synthesis

An <u>industrial synthesis of paracetamol</u> developed by <u>Hoechst–</u> <u>Celanese</u> involves the conversion of a methyl <u>ketone</u> to an acetanilide via a Beckmann rearrangement.^[15]

The Beckmann rearrangement is also used in the synthesis of DHEA, benazepril, ceforanide, elanzepine, 17-azaprogesterone, elantrine, prazepine, enprazepine, and etazepine.

See also

- Curtius rearrangement
- Dakin reaction
- Schmidt reaction
- Stieglitz rearrangement
- Lossen rearrangement



This route also involves the Beckmann rearrangement

References

- 1. Beckmann, E. (1886). "Zur Kenntniss der Isonitrosoverbindungen" (http://gallica.bnf.fr/ark:/12148/bpt6 k90705g/f990.image.langEN) [On [our] knowledge of isonitroso compounds]. *Berichte der Deutschen Chemischen Gesellschaft*. **19**: 988–993. doi:10.1002/cber.188601901222 (https://doi.org/10.1002%2 Fcber.188601901222).
- 2. Donaruma, L. G.; Heldt, W. Z. (1960). "The Beckmann rearrangement. (Review)". Org. React. 11: 1– 156.
- 3. Gawley, R. E. (1988). "The Beckmann reactions: rearrangement, elimination-additions, fragmentations, and rearrangement-cyclizations. (Review)". *Org. React.* **35**: 14–24.
- 4. Eck, J. C.; Marvel, C. S. (1939). "E-Benzoylaminocaproic Acid" (https://web.archive.org/web/2012092 8185016/http://www.orgsyn.org/orgsyn/prep.asp?prep=cv2p0076). Organic Syntheses. 19: 20. doi:10.15227/orgsyn.019.0020 (https://doi.org/10.15227%2Forgsyn.019.0020). Archived from the original (http://www.orgsyn.org/orgsyn/prep.asp?prep=cv2p0076) on 2012-09-28. Retrieved 2005-08-18. Eck, J. C.; Marvel, C. S. (1943). "E-Benzoylaminocaproic Acid" (https://web.archive.org/ web/20120928185016/http://www.orgsyn.org/orgsyn/prep.asp?prep=cv2p0076). Organic Syntheses. 2: 76. Archived from the original (http://www.orgsyn.org/orgsyn/prep.asp?prep=cv2p0076) on 2012-09-28. Retrieved 2005-08-18.
- 5. Josef Ritz; Hugo Fuchs; Heinz Kieczka; William C. Moran. "Caprolactam". <u>Ullmann's Encyclopedia of</u> <u>Industrial Chemistry</u>. Weinheim: Wiley-VCH. <u>doi:10.1002/14356007.a05_031.pub2 (https://doi.org/10.1002%2F14356007.a05_031.pub2)</u>.
- Lezcano-González, Inés; Boronat, Mercedes; Blasco, Teresa (April 2009). "Investigation on the Beckmann rearrangement reaction catalyzed by porous solids: MAS NMR and theoretical calculations". *Solid State Nuclear Magnetic Resonance*. **35** (2): 120–129. <u>doi:10.1016/j.ssnmr.2009.02.001 (https://doi.org/10.1016%2Fj.ssnmr.2009.02.001)</u>. <u>PMID</u> <u>19286355</u> (https://pubmed.ncbi.nlm.nih.gov/19286355).
- Yamabe, S.; Tsuchida, N.; Yamazaki, S. (2005). "Is the Beckmann Rearrangement a Concerted or Stepwise Reaction? A Computational Study" (http://pubs.acs.org/cgi-bin/abstract.cgi/joceah/2005/70/i 26/abs/jo0508346.html). Journal of Organic Chemistry. **70** (26): 10638–10644. doi:10.1021/jo0508346 (https://doi.org/10.1021%2Fjo0508346). PMID 16355980 (https://pubmed.ncb i.nlm.nih.gov/16355980).
- 8. Furuya, Y.; Ishihara, K.; Yamamoto, H. (2005). "Cyanuric Chloride as a Mild and Active Beckmann Rearrangement Catalyst" (http://pubs.acs.org/cgi-bin/abstract.cgi/jacsat/2005/127/i32/abs/ja053441x. html). Journal of the American Chemical Society. **127** (32): 11240–11241. doi:10.1021/ja053441x (htt ps://doi.org/10.1021%2Fja053441x). PMID 16089442 (https://pubmed.ncbi.nlm.nih.gov/16089442).
- Taber, Douglass F.; Straney, Patrick J. (2010). "The Synthesis of Laurolactam from Cyclododecanone via a Beckmann Rearrangement". J. Chem. Educ. 87 (12): 1392. <u>Bibcode:2010JChEd..87.1392T (https://ui.adsabs.harvard.edu/abs/2010JChEd..87.1392T)</u>. <u>doi:10.1021/ed100599q (https://doi.org/10.10 21%2Fed100599q)</u>. <u>S2CID</u> 96699202 (https://api.semanticscholar.org/CorpusID:96699202).
- Kirihara, Masayuki; Niimi, Kanako; Momose, Takefumi (1997). "Fluorinative -cleavage of cyclic ketoximes with diethylaminosulfur trifluoride: an efficient synthesis of fluorinated carbonitriles". <u>Chemical Communications</u>. 6 (6): 599–600. doi:10.1039/a607749h (https://doi.org/10.1039%2Fa607 <u>749h</u>).
- 11. W. Semmler, Ber. 25, 3352 (1892)
- 12. L. Wolff, Amp. 322, 351 (1902)
- 13. Name reactions and reagents in organic synthesis, Bradford P. Mundy, Michael G. Ellerd, Frank G. Favaloro
- 14. Beckmann Rearrangements. An Investigation of Special Cases E. C. Horning, V. L. Stromberg, H. A. Lloyd J. Am. Chem. Soc., **1952**, 74 (20), pp 5153–5155 doi:10.1021/ja01140a048 (https://doi.org/10.1 021%2Fja01140a048)

15. US patent 5155273 (https://worldwide.espacenet.com/textdoc?DB=EPODOC&IDX=US5155273),

Fritch, John R. (Corpus Christi, TX); Fruchey, Stanley O. (Bad Soden/T.S., DE); Horlenko, Theodore (Corpus Christi, TX); Aguilar, Daniel A. (Corpus Christi, TX); Hilton, Charles B. (Corpus Christi, TX); Snyder, Phillip S. (Rock Hill, SC); Seeliger, William J. (Corpus Christi, TX), "Production of acetaminophen", published 13 October 1992, assigned to Hoechst Celanese Corporation (Somerville, NJ)

External links

- Animation of the Beckmann rearrangement (https://commons.wikimedia.org/wiki/File:B_U_startAnim Gif.gif)
- Animation of the Beckmann rearrangement (caprolactam) (https://commons.wikimedia.org/wiki/File:B _U_2_startAnimGif.gif)

Retrieved from "https://en.wikipedia.org/w/index.php?title=Beckmann_rearrangement&oldid=1015428877"

This page was last edited on 1 April 2021, at 12:32 (UTC).

Text is available under the Creative Commons Attribution-ShareAlike License; additional terms may apply. By using this site, you agree to the Terms of Use and Privacy Policy. Wikipedia® is a registered trademark of the Wikimedia Foundation, Inc., a non-profit organization.